
November 26, 2002





Hey,

I said I would not write this week, but I received these first two pages of photos from my home town and wanted to share them. They break my heart, but they also make me very THANK-FUL.

God Bless you and your's this holiday season.

The first two are of the East End Baptist Church which was in session when the storm hit. Unbelievably, no one was hurt.









The New Art Department at Mississippi University for Women...gone!



Damage to dormatories



Our new muti-million dollar gymnasium...gone!

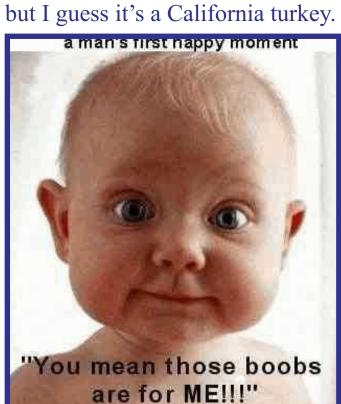



Please keep them all in your thoughts this Thanksgiving.

CREATIVE THANKSGIVING TURKEY

- 1. Cut out aluminum foil in desired shapes.
- 2. Arrange the turkey in the roasting pan, position the foil care fully (seebelow).
- 3. Roast according to your own recipe and serve.
- 4. Watch your guests' faces.


Of course, everyone has his own idea of how to cook a turkey;







What are ya lookin' at?














Things you just don't see!








Unusual Road Signs



















DO NOT HUMP
UNDER ANY
CIRCUMSTANCES















Have a wonderful Thanksgiving.

JUDI GODSEY